
Pos. Description

1



Alu Cutter 3014-33 L3

2



base plate for bow with 0 - 75 °-scale, top base plate for bow with 0 - 75 °-scale, bottom machine screw M6 x 45 mm metal washer, big self-retaining nut

3



holder for bow with cm-scale 0 - 22 cm, top holder for bow with cm-scale 0 - 22 cm, bottom

4



allen screw M6 x 30 mm allen screw M6 x 35 mm knurled nut M6, plastic nut M6 self-retaining nut M6 washern big and small, metal and plastic

5



stopper screw for cutting depth

knurled screw, plastic M6 x 25 mm slot nut M6 metal washer, big plastic washer, big

6



rail, double-layered, 31 cm long, top rail, double-layered, 31 cm long, bottom

7



stopper plate for cutting depth (angled) allen screw M6 x 20 mm metal washer, big

os.

Description

8




transport restraint, top transport restraint, bottom

9



hot wire holder, top plastic holder metal sleeve spring allen screw M4 x 8

10



hot wire holder, bottom plastic holder

metal sleeve spring allen screw M4 x 8 nut M4


nut M4

11



connector on bow for foot switch

12



connector on bow for power supply

13



power supply (transformer)

14



support arm with 1000 mm scale

Pos

Description

15



pivot point for support arm, left

16



pivot point detail

allen screw M6 x 25 mm plastic washer, big, with large hole plastic washer, big, with small hole metal washer, big self-retaining nut

17



clamping device for °-adjustment of the support arm

18



clamping device in detail

fixing screw with adjusting handle M6 x 60 mm metal washer, big spacer sleeve, plastic, approx. 40 mm long plastic washer slot nut M6

19



adjusting screw for 90°-adjustment of the support arm, left

eccenter out of plastic machine screw M6 x 20 mm metal washer, small

20



limiter (stopper at the end of the support arm)

21



stopper details (the part is a complete unit)

knurled slot, plastic plastic washer screw with square guide

Pos. Description

22




stopper for a fixed measurement

23



stopper in detail (the part is a complete unit)

24




additional support

25



additional support (the part is a complete unit)

26



additional stopper

27



stand with base

28



stabilizer knurled screw M6 x 35 mm machine screw M6 x 20 mm metal washer, small

Pos.

29



joint

Description

allen screwn M6 x 20 mm metal washer, small machine screw M6 x 45 mm self-retaining nut

30



rubber caps for stand

31



fixed support, right knurled plastic screw, M6 x 35 mm metal washer, small

32



scaffold bracket knurled plastic screw M6 x 35 mm knurled plastic screw M6 x 65 mm angled plate